### **BSCY Series**



The SMD multi-layered ferrite chip inductors provide a cost-effective solution for densely packed PC board designs. BSCY series comes in 3 sizes and is suitable for low frequency applications.

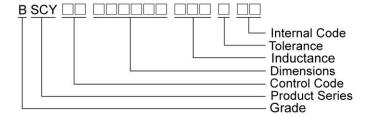
#### **Features**

- RoHS compliant
- High mounting density of compact circuit due to crosstalk elimination that results from a closed magnetic flux in a ferrite material
- Suitable for flow and re-flow soldering
- Available in 3 sizes

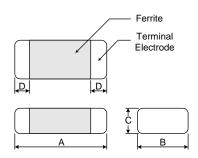
### **Applications**

- Personal computers, HDDs, other various electronic devices
- Any portable device where compact size and high mounting densities are required

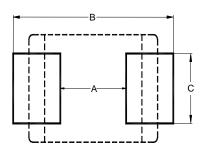
### **Product Identification**



### **Shape and Dimensions**



#### **Recommended Pattern**



### Dimensions in mm

TYPE	Α	В	С	D
BSCY00160808	1.6±0.2	0.80±0.2	0.80±0.2	0.3±0.2
BSCY00201209	2.0±0.2	1.25±0.2	0.90±0.2	0.5±0.3
BSCY00201212	2.0±0.2	1.25±0.2	1.25±0.2	0.5±0.3

### Dimensions in mm

TYPE	Α	В	С
BSCL00160808	0.7 ~ 0.8	1.8 ~ 2.0	0.6 ~ 0.8
BSCL00201209	1.0 ~ 1.2	2.6 ~ 4.0	1.0 ~ 1.4
BSCL00201212	1.0 ~ 1.2	2.6 ~ 4.0	1.0 ~ 1.2



# **SMD Multilayer Ferrite Chip Inductors – BSCY Series**

### **Electrical Characteristics**

Part Number	Inductance (μΗ)	Tolerance (±%)	Test Frequency (MHz)	RDC (Ω) Max	Rated Current (mA) Max	
BSCY001608082R2□CP	2.2	30 / 20	1	0.20	1000	
BSCY001608084R7□CP	4.7	30 / 20	1	0.25	800	
BSCY00160808100□CP	10	30 / 20	1	0.90	90	

Note: When ordering, please specify tolerance code. Tolerance: M=±20%, T=±30%

• Operating temperature range - 40°C ~ 105°C(Including self - temperature rise)

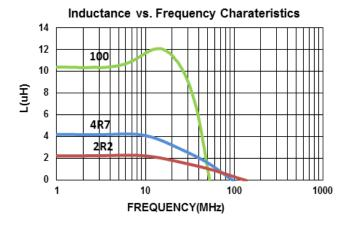
• Rated Current: Applied the current to coils, the temperature rise shall not be more than 30°C

Measure Equipment :

L & Q: HP4291A

SRF: Agilent HP8753D/Agilent E4991A RDC: HP4338B or CHEN HWA 502

Test Instruments: Agilent E4991A Impedance / Material Analyzer



# **SMD Multilayer Ferrite Chip Inductors – BSCY Series**

### **Electrical Characteristics**

Part Number	Inductance (μΗ)	Tolerance (±%)	Test Frequency (MHz)	RDC (Ω) Max	Rated Current (mA) Max	
BSCY002012091R0□CP	1.0	30 / 20	1	0.06	2200	
BSCY002012092R2□CP	2.2	30 / 20	1	0.10	2000	
BSCY002012094R7□CP	4.7	30 / 20	1	0.30	900	

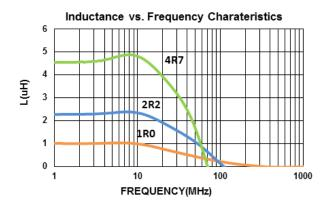
Note: When ordering, please specify tolerance code. Tolerance: M=±20%, T=±30%

- Operating temperature range 40°C ~ 105°C(Including self temperature rise)
- Rated Current: Applied the current to coils, the temperature rise shall not be more than 30°C
- Measure Equipment :

L & Q: HP4291A

SRF: Agilent HP8753D/Agilent E4991A RDC: HP4338B or CHEN HWA 502

### Test Instruments: Agilent E4991A Impedance / Material Analyzer



## **SMD Multilayer Ferrite Chip Inductors - BSCY Series**

### **Electrical Characteristics**

Part Number	Inductance Tolerance (µH) (±%)		Test Frequency (MHz)	RDC (Ω) Max	Rated Current (mA) Max
BSCY00201212100□CP	10	30 / 20	1	0.50	400

Note: When ordering, please specify tolerance code. Tolerance: M=±20%, T=±30%

Operating temperature range - 40°C ~ 105°C(Including self - temperature rise)

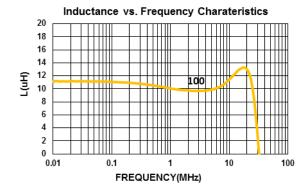
Rated Current: Applied the current to coils, the temperature rise shall not be more than 30°C

Measure Equipment :

L & Q: HP4291A

SRF: Agilent HP8753D/Agilent E4991A RDC: HP4338B or CHEN HWA 502

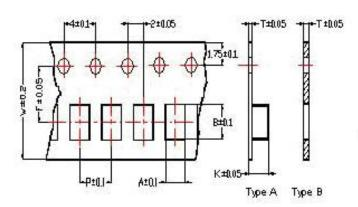
Test Instruments: Agilent E4991A Impedance / Material Analyzer



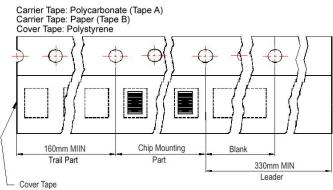
# **SMD Multilayer Ferrite Chip Inductors - BSCY Series**

### **Packaging Specifications**

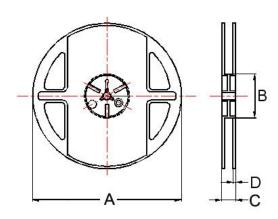
**Tape Dimensions** 



### **Tape Material**



### **Reel Dimensions**



#### Dimensions in mm

TYPE	Tape Dimensions							Reel Dimensions				Quantity	
IIFE	Α	В	т	W	Р	F	K	Таре	Α	В	С	D	PCS / Reel
BSCY00160808	1.05	1.85	0.95	8.0	4.0	3.5	-	В	178	60	12	1.5	4000
BSCY00201209	1.50	2.30	0.97	8.0	4.0	3.5	-	В	178	60	12	1.5	4000
BSCY00201212	1.35	2.25	0.22	8.0	4.0	3.5	1.35	Α	178	60	12	1.5	3000

